BAT42WS-G, BAT43WS-G

Vishay Semiconductors

RoHS

COMPLIANT HALOGEN

FREE

<u>GREEN</u>

(5-2008)

Small Signal Schottky Diode

FEATURES

- These diodes feature very low turn-on voltage and fast switching. These devices are protected by a PN junction guard ring against excessive voltage, such as electrostatic discharges
- For general purpose applications
- AEC-Q101 qualified available
- Base P/N-G3 green, commercial grade
- Material categorization: for definitions of compliance please see www.vishay.com/doc?99912

- - (part number on request)

MECHANICAL DATA

Case: SOD-323 Weight: approx. 4.0 mg Packaging codes/options: 18/10K per 13" reel (8 mm tape), 10K/box 08/3K per 7" reel (8 mm tape), 15K/box

PARTS TABLE					
PART	ORDERING CODE	INTERNAL CONSTRUCTION	TYPE MARKING	REMARKS	
BAT42WS-G	BAT42WS-G3-08 or BAT42WS-G3-18	Single diode	LC	Tape and reel	
BAT43WS-G	BAT43WS-G3-08 or BAT43WS-G3-18	Single diode	LD	rape and reel	

ABSOLUTE MAXIMUM RATINGS (T _{amb} = 25 °C, unless otherwise specified)					
PARAMETER	TEST CONDITION	SYMBOL VALUE		UNIT	
Repetitive peak reverse voltage		V _{RRM}	30	V	
Forward continuous current ⁽¹⁾		I _F	200	mA	
Repetitive peak forward current ⁽¹⁾	$t_p < 1 s, \delta < 0.5$	I _{FRM}	500	mA	
Surge forward current ⁽¹⁾	t _p < 10 ms	I _{FSM}	4	A	
Power dissipation ⁽¹⁾		P _{tot}	150	mW	

Note

⁽¹⁾ Valid provided that electrodes are kept at ambient temperature

THERMAL CHARACTERISTICS ($T_{amb} = 25 \degree C$, unless otherwise specified)					
PARAMETER	TEST CONDITION	SYMBOL	VALUE	UNIT	
Thermal resistance junction to ambient air ⁽¹⁾		R _{thJA}	650	K/W	
Junction temperature		Tj	125	°C	
Operating temperature range		T _{op}	-55 to +125	°C	
Storage temperature range		T _{stg}	-55 to +150	٦°	

Note

⁽¹⁾ Valid provided that electrodes are kept at ambient temperature

Rev. 1.2, 14-Oct-16

1





www.vishay.com

BAT42WS-G, BAT43WS-G

Vishay Semiconductors

ELECTRICAL CHARACTERISTICS ($T_{amb} = 25 \text{ °C}$, unless otherwise specified)							
PARAMETER	TEST CONDITION	PART	SYMBOL	MIN.	TYP.	MAX.	UNIT
Reverse breakdown voltage	$I_R = 100 \ \mu A$ (pulsed)		V _(BR)	30			V
Leakage current ⁽¹⁾	V _R = 25 V		I _R			0.5	μA
Leakage current w	$V_{R} = 25 V, T_{j} = 100 °C$		I _R			100	μA
	l _F = 200 mA		V _F			1000	mV
	I _F = 10 mA	BAT42WS-G	VF			400	mV
Forward voltage ⁽¹⁾	I _F = 50 mA	BAT42WS-G	V _F			650	mV
	I _F = 2 mA	BAT43WS-G	V _F	260		330	mV
	I _F = 15 mA	BAT43WS-G	VF			450	mV
Diode capacitance	V _R = 1 V, f = 1 MHz		CD		7		pF
Reverse recovery time	I_F = 10 mA, I_R = 100 mA, i_R = 1 mA, R_L = 100 Ω		t _{rr}			5	ns

Note

⁽¹⁾ Pulse test; $t_p \le 300 \ \mu s$, $t_p/T < 0.02$

TYPICAL CHARACTERISTICS (T_{amb} = 25 °C, unless otherwise specified)

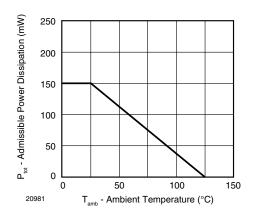


Fig. 1 - Admissible Power Dissipation vs. Ambient Temperature

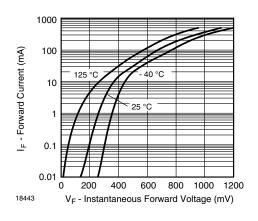


Fig. 2 - Typical Forward Characteristics

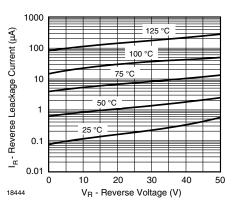


Fig. 3 - Typical Reverse Characteristics

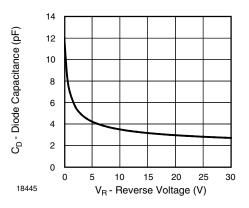


Fig. 4 - Typical Capacitance vs. Reverse Voltage

Rev. 1.2, 14-Oct-16

2

Document Number: 85238

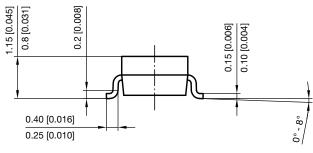
For technical questions within your region: <u>DiodesAmericas@vishay.com</u>, <u>DiodesAsia@vishay.com</u>, <u>DiodesEurope@vishay.com</u> THIS DOCUMENT IS SUBJECT TO CHANGE WITHOUT NOTICE. THE PRODUCTS DESCRIBED HEREIN AND THIS DOCUMENT ARE SUBJECT TO SPECIFIC DISCLAIMERS, SET FORTH AT <u>www.vishay.com/doc?91000</u>

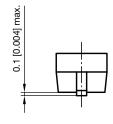


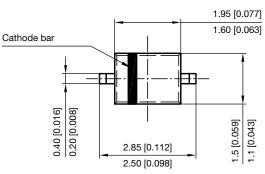
BAT42WS-G, BAT43WS-G

Vishay Semiconductors

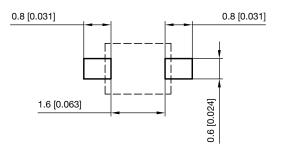
PACKAGE DIMENSIONS in millimeters (inches): SOD-323







Footprint recommendation:



Document no.: S8-V-3910.02-001 (4) Created - Date: 24.August.2004 Rev. 6 - Date: 23.Sept.2016 17443



Vishay

Disclaimer

ALL PRODUCT, PRODUCT SPECIFICATIONS AND DATA ARE SUBJECT TO CHANGE WITHOUT NOTICE TO IMPROVE RELIABILITY, FUNCTION OR DESIGN OR OTHERWISE.

Vishay Intertechnology, Inc., its affiliates, agents, and employees, and all persons acting on its or their behalf (collectively, "Vishay"), disclaim any and all liability for any errors, inaccuracies or incompleteness contained in any datasheet or in any other disclosure relating to any product.

Vishay makes no warranty, representation or guarantee regarding the suitability of the products for any particular purpose or the continuing production of any product. To the maximum extent permitted by applicable law, Vishay disclaims (i) any and all liability arising out of the application or use of any product, (ii) any and all liability, including without limitation special, consequential or incidental damages, and (iii) any and all implied warranties, including warranties of fitness for particular purpose, non-infringement and merchantability.

Statements regarding the suitability of products for certain types of applications are based on Vishay's knowledge of typical requirements that are often placed on Vishay products in generic applications. Such statements are not binding statements about the suitability of products for a particular application. It is the customer's responsibility to validate that a particular product with the properties described in the product specification is suitable for use in a particular application. Parameters provided in datasheets and / or specifications may vary in different applications and performance may vary over time. All operating parameters, including typical parameters, must be validated for each customer application by the customer's technical experts. Product specifications do not expand or otherwise modify Vishay's terms and conditions of purchase, including but not limited to the warranty expressed therein.

Except as expressly indicated in writing, Vishay products are not designed for use in medical, life-saving, or life-sustaining applications or for any other application in which the failure of the Vishay product could result in personal injury or death. Customers using or selling Vishay products not expressly indicated for use in such applications do so at their own risk. Please contact authorized Vishay personnel to obtain written terms and conditions regarding products designed for such applications.

No license, express or implied, by estoppel or otherwise, to any intellectual property rights is granted by this document or by any conduct of Vishay. Product names and markings noted herein may be trademarks of their respective owners.