SC Coils, SCF Compact, High-inductance Type



Overview

The KEMET SC Coils, SCF Compact, High-inductance Type AC line filters are offered in a wide variety of sizes and specifications.

Applications

- · Consumer Electronics
- · Common mode choke

Benefits

- · Wide variety of sizes and specifications
- Inductances up to 50 mH
- · Rated Currents up to 15 A
- DC Resistances as low as $5 \text{ m}\Omega$

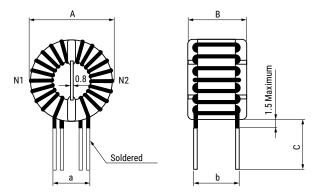


Part Number System

SCF	27	-10	-1300	
Туре	Dimension Code (See Table 1)	Rated Current (A)	Minimum Inductance (mH)	
SCF	Blank 20 25 27	0x = x A (e.g., 02 = 2 A) xx = xx A (e.g., 10 = 10 A)	xx00 = xx mH (e.g., 1300 = 13 mH) xx0 = x.x mH (e.g., 650 = 6.5 mH)	



Dimensions - Millimeters



Mounting Pitch



Environmental Compliance

All KEMET AC Line Filters are RoHS Compliant.



RoHS Compliant

Table 1 - Ratings & Part Number Reference

Part Number	Rated Current	Inductance (mH)	DC Resistance/ Line (mΩ)	remperature		ed Dime (mm)	Dimensions nm)		Pitch ¹ ence)	Wire Diameter	Weight (g)
	AC (A)	Minimum	Maximum	Maximum	A (Maximum)	B (Maximum)	С	а	b	(mm)	Approximate
SCF-01-5000 ²	1	50	390.0	60	15.0	12.0	15±2.0	-	-	0.35	5.0
SCF-02-1300 ²	2	13	115.0	50	15.0	12.0	15±2.0	-	-	0.45	5.0
SCF-03-650 ²	3	6.5	70.0	55	15.0	12.0	15±2.0	5	9	0.50	5.0
SCF-05-350 ²	5	3.5	35.0	55	16.0	12.0	15±2.0	5	9	0.60	5.0
SCF20-05-550	5	5.5	28.0	50	25.0	15.5	20±2.5	14	12	0.80	11.4
SCF20-05-1100	5	11	39.0	70	25.0	15.5	20±2.5	14	12	0.80	13.5
SCF25-06-2000	6	20	26.0	45	32.0	23.0	10±2.5	13	20	1.10	41.5
SCF25-08-1300	8	13	18.0	50	32.0	23.0	10±2.5	13	20	1.20	41.0
SCF27-10-1300	10	13	15.0	55	35.0	24.0	15±3.0	24	20	1.30	47.0
SCF27-15-700	15	7	5.0	70	36.0	24.0	15±3.0	24	20	1.50	48.0

 $^{^{\}rm 1}$ Pin pitch listed above for reference only. Values not guaranteed.

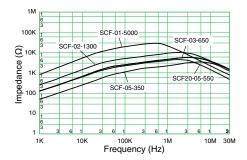
² Insulation distance designed value of \geq 2.6 mm.

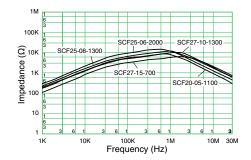


Specifications

Item	SCF				
Rated Voltage	250 VAC/VDC				
Withstanding Voltage	2,400 V (2 seconds, between lines)				
Thermal Class	E (120°C)				
Operating Temperature Range	-25°C to T (T = 120 - temperature rise)				
Inductance Measurement Condition	10 kHz, 1 mA, KC547				

Frequency Characteristics





Notes on Use

Shelf Life

 Use within 6 months. If the product is used after a storage period of 6 months or longer, confirm its solderability before use.

Storage Condition

- Avoid storage in high temperature and high humidity environment, as such condition may deteriorate the solderability of external electrode.
- Avoid storage in atmosphere containing toxic gases or acid (e.g., sulphur and chlorine), as such gas may deteriorate
 the solderability of external electrode.
- · Avoid storage near strong magnetic field, as such condition may magnetize the product.



KEMET Electronic Corporation Sales Offices

For a complete list of our global sales offices, please visit www.kemet.com/sales.

Disclaimer

All product specifications, statements, information and data (collectively, the "Information") in this datasheet are subject to change. The customer is responsible for checking and verifying the extent to which the Information contained in this publication is applicable to an order at the time the order is placed.

All Information given herein is believed to be accurate and reliable, but it is presented without guarantee, warranty, or responsibility of any kind, expressed or implied.

Statements of suitability for certain applications are based on KEMET Electronics Corporation's ("KEMET") knowledge of typical operating conditions for such applications, but are not intended to constitute – and KEMET specifically disclaims – any warranty concerning suitability for a specific customer application or use. The Information is intended for use only by customers who have the requisite experience and capability to determine the correct products for their application. Any technical advice inferred from this Information or otherwise provided by KEMET with reference to the use of KEMET's products is given gratis, and KEMET assumes no obligation or liability for the advice given or results obtained.

Although KEMET designs and manufactures its products to the most stringent quality and safety standards, given the current state of the art, isolated component failures may still occur. Accordingly, customer applications which require a high degree of reliability or safety should employ suitable designs or other safeguards (such as installation of protective circuitry or redundancies) in order to ensure that the failure of an electrical component does not result in a risk of personal injury or property damage.

Although all product-related warnings, cautions and notes must be observed, the customer should not assume that all safety measures are indicted or that other measures may not be required.