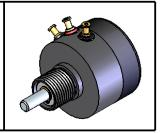


6209 SERIES

7/8 In. Dia. Bushing Mount PRECISION POSITION **SENSORS**



STANDARD PRODUCT OFFERING

SS&C PART NUMBER

RESISTANCE

MOUNTING HARDWARE FURNISHED

.375

6209-1000-030 1KΩ ±10% 6209-1002-030 5KΩ ±10% 6209-1003-030

30° 30° .63 MAX.

STANDARD MODEL **ELECTRICAL CHARACTERISTICS**

 $1k\Omega$ to $10k\Omega$ $\pm 10\%$

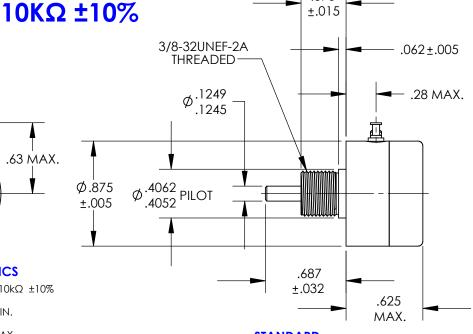
340°

±0.5%

RESISTANCE: ACTIVE ELECTRICAL ANGLE: ELECTRICAL CONTINUITY ANGLE: 344° MIN. INDEPENDENT LINEARITY: **END VOLTAGE: VOLTAGE RESOLUTION: OUTPUT SMOOTHNESS:** RESISTANCE TEMP. COEFFICIENT: POWER RATING @ 70°C:

DIELECTRIC STRENGTH: **INSULATION RESISTANCE:**

0.5% MAX. VIRTUALLY INFINITE 0.1% MAX. 400PPM/°C MAX. 1.0 WATT MAX. WIPER CONTACT CURRENT: 10 MilliAmps MAX. 750 VRMS @ 60Hz $100 \text{ Meg}\Omega \text{ MIN.} @ 500 \text{VDC}$



STANDARD ENVIRONMENTAL CHARACTERISTICS

OPERATING TEMP. RANGE: ROTATIONAL OPERATING LIFE: -65°C To +125°C 100 x 106 REVOLUTIONS MIN.

STANDARD MODEL MECHANICAL CHARACTERISTICS

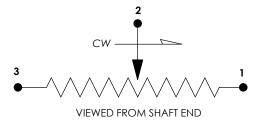
MECHANICAL ROTATION: **CONTINUOUS** STARTING TORQUE: 0.25 Oz.-In. MAX. **RUNNING TORQUE:** 0.20 Oz.-In. MAX. TOTAL WEIGHT (1-GANG): 0.6 Oz. MAX. PILOT RUNOUT: 0.001 In. TIR SHAFT RUNOUT: 0.001 In. TIR SHAFT END PLAY: 0.003 MAX. SHAFT RADIAL PLAY: 0.001 In. TIR LATERAL RUNOUT: 0.002 In. TIR

STANDARD MATERIALS OF CONSTRUCTION

HOUSING AND COVER: SHAFT AND BALL BEARINGS: **RESISTANCE ELEMENT: ELECTRICAL CONTACTS: SOLDER TERMINALS:**

ANODIZED ALUMINUM STAINLESS STEEL CO-MOLDED CONDUCTIVE PLASTIC MULTI-FINGER PRECIOUS METAL **GOLD PLATED BRASS**

SCHEMATIC DIAGRAM



ALL OTHER GENERAL REQUIREMENTS IN **ACCORDANCE WITH MIL-PRF-39023**

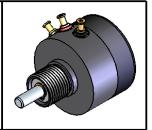
CONTACT:

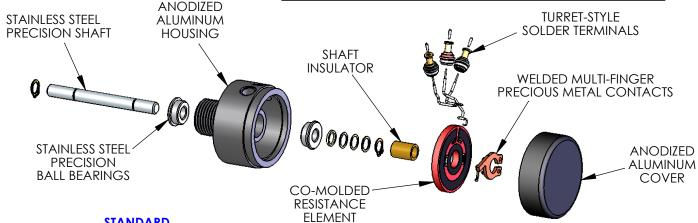
SPECTRUM SENSORS & CONTROLS, INC. 424 CROWN POINT CIRCLE, GRASS VALLEY, CA 95945 (800) 880-7730 (530) 273-4608 FAX: (530) 273-0769 E-MAIL: sales@specsensors.com



6209 SERIES

7/8 In. Dia. Bushing Mount PRECISION POSITION SENSORS





STANDARD ELECTRICAL CHARACTERISTICS

RESISTANCES ($\pm 10\%$): $1K\Omega$, $5K\Omega$, and $10k\Omega$

ACTIVE ELECTRICAL ANGLE: 340°
ELECTRICAL CONTINUITY ANGLE: 344° MIN.
INDEPENDENT LINEARITY: ±0.5%
END VOLTAGE: 0.5% MAX.

VOLTAGE RESOLUTION: VIRTUALLY INFINITE

OUTPUT SMOOTHNESS: 0.1% MAX.
RESISTANCE TEMP. COEFFICIENT: 400PPM/°C MAX.
POWER RATING @ 70°C: 1.0 WATT MAX.
WIPER CONTACT CURRENT: 10 Milliamps MAX.
DIELECTRIC STRENGTH: 750 VRMS @ 60Hz

INSULATION RESISTANCE: 100 Meg Ω MIN. @ 500VDC

STANDARD MECHANICAL CHARACTERISTICS

MECHANICAL ROTATION: CONTINUOUS STARTING TORQUE: 0.25 Oz.-In. MAX. **RUNNING TORQUE:** 0.20 Oz.-In. MAX. TOTAL WEIGHT (1-GANG): 0.6 Oz. MAX. PILOT RUNOUT: 0.001 In. TIR **SHAFT RUNOUT:** 0.001 In. TIR SHAFT END PLAY: 0.003 MAX. 0.001 In. TIR SHAFT RADIAL PLAY: LATERAL RUNOUT: 0.002 In. TIR

STANDARD ENVIRONMENTAL CHARACTERISTICS

OPERATING TEMP. RANGE: -65°C TO +125°C ROTATIONAL OPERATING LIFE: -65°C TO +125°C 100 x 106 REVOLUTIONS MIN.

STANDARD MATERIALS OF CONSTRUCTION

HOUSING AND COVER:
SHAFT AND BALL BEARINGS:
RESISTANCE ELEMENT:
ANODIZED ALUMINUM
STAINLESS STEEL
CO-MOLDED CONDUCTIVE PLASTIC

SOLDER TERMINALS:

SOLDER TERMINALS:

GOLD PLATED BRASS

ALL OTHER GENERAL REQUIREMENTS
IN ACCORDANCE WITH MIL-PRF-39023

CONTACT: SPECTRUM SENSORS & CONTROLS, INC.

424 CROWN POINT CIRCLE, GRASS VALLEY, CA 95945 (800) 880-7730 (530) 273-4608 FAX: (530) 273-0769

E-MAIL: sales@specsensors.com

AVAILABLE OPTIONS

CUSTOM RESISTANCE VALUES (500 Ω TO 50k Ω) AND TOLERANCES AS LOW AS ±5%

SPECIAL LINEARITIES AS LOW AS 0.15%, ABSOLUTE (INDEXED) OR INDEPENDENT OVER SPECIFIED REGIONS.

ADDITIONAL TAPS, CURRENT OR VOLTAGE

CURRENT LIMIT RESISTORS AND OTHER INTERNAL CIRCUIT COMPONENTS (CAPS, DIODES, ETC.)

SPECIAL ELECTRICAL ANGLES UP TO 355° MAX.

WIRE LEADS OR CABLE IN PLACE OF TERMINALS

SPECIAL TRANSFER FUNCTIONS:

NON-LINEAR OUTPUTS

LOAD COMPENSATION

TRIG, LOG, AND EXPONENTIAL OUTPUTS

MULTI-GANG CONSTRUCTION (UP TO 6) ON A COMMON SHAFT OR CONCENTRIC SHAFTING (ADD .320 LENGTH PER GANG).

SPECIAL SHAFT LENGTHS AND FEATURES SUCH AS REAR EXTENSIONS, FLATS, SLOTS, AND STEPS.

SPECIAL TORQUE OR DETENT REQUIREMENTS, AS LOW AS .015 Oz-In. STARTING TORQUE.

SPECIAL MOUNTING DIMENSIONS OR FEATURES SUCH AS ANTI-ROTATION LOCATING PINS AND BUSHING FLATS OR SLOTS.

ROTATIONAL STOPS LIMITING SHAFT TRAVEL.

ANCILLIARY DEVICES SUCH AS SPRING RETURNS, CLUTCHES, BRAKES, AND SWITCHES.

SPECIAL ENVIRONMENTAL CAPABILITES SUCH AS MOISTURE SEALS, HIGH SHOCK AND VIBRATION.