


AMPINNERGY Wire-To-Board Connectors

Product Facts

- Ratings: 600 VAC (RMS), current ratings range from 12-35 Amps
- Receptacles polarized to plug
- Receptacles and plugs available in contact configurations of 2 through 8 positions
- Vertical receptacle polarized to PCB
- Receptacle contacts have dual solder posts for efficient heat dissipation, low millivolt drop and mechanical strength
- Receptacles may be mounted on PCBs .062 to .125 inch thick
- Plugs have positive latching to receptacles
- Removable crimp contacts latch firmly in plug
- Plugs are one-piece design
- Two ranges of crimped contacts accommodate either 10-12 AWG or 14-16-18 AWG conductors
- Recognized under the Component Program of Underwriters
 Laboratories Inc., File No. E28476
- Certified by Canadian Standards Association, File No. LR7189-239



AMPINNERGY Wire-To-Board (WTB) Connectors

Connectors provide a convenient and efficient means of delivering up to 600 VAC to component printed circuit boards and other power distribution devices in computers and peripherals, telephone systems and appliances. The WTB connectors also have automotive and industrial applications.

Receptacles

The AMPINNERGY WTB connector receptacles can be installed on pc boards varying in thickness from .062 inch to .125 inch. A polarizing pin is provided on the vertical receptacle assembly to aid in proper positioning on the pc board. Both the vertical and right-angle assemblies are polarized for accurate mating to the plug assemblies. The receptacle

assemblies are available in contact configurations ranging from two to eight positions.

Plugs

The single piece plug housings are available in contact configurations to mate with the receptacles. The plug is equipped with positive latches to allow full and more secure mating to the respective receptacle.

A make-first/break-last feature is designed into position 1 of the plug assemblies to provide grounding protection.

Contacts

The crimp contacts will accommodate either 10-12 AWG or 14-16-18 AWG conductors. The contacts latch firmly within the plug housing.

Technical Documents

Product Specification

108-1349 AMPINNERGY WTB Connectors

Application Specification

114-6044 AMPINNERGY WTB Connectors

Instruction Sheets

408-3236 Installation of AMPINNERGY WTB Connectors 408-3198 Inspection of AMPINNERGY Contacts



Vertical PCB Receptacles

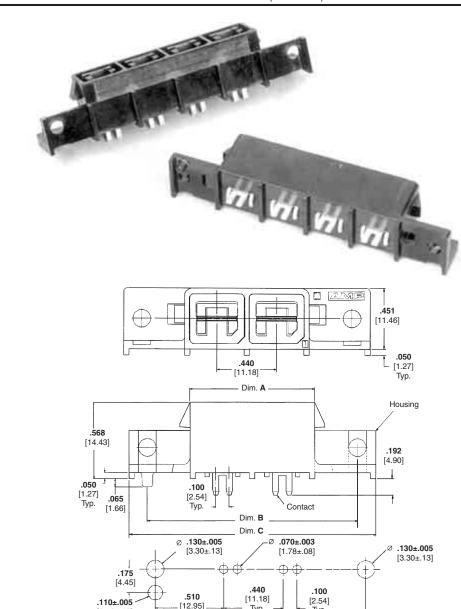
Product Facts

- Withstands vapor phase, infrared and wave soldering processes
- .040 inch minimum standoff to PCB
- Polarized to PCB; to plug
- **■** Contact centerline spacing: .440 inch
- Overall height on PCB: .600 inch
- **■** Fits PCB thickness .062 through .125 inch
- Contacts have dual solder posts for efficient heat dissipation, low millivolt drop and mechanical strength
- Positive latching to mating

Material and Finish

Housing — Polyphenylene Sulfide, Black, 94V-0

Contacts — Tin Plated Copper Alloy



PCB Thickness — .062-.125 inch

Tvp.

Dim. B

OD THICKINGSS — .002125 HIGH						
No. of Positions	Dimensions			Receptacle		
	Α	В	С	Part Numbers		
2	.93 23.50	1.56 39.62	1.84 46.61	556881-2		
3	1.37 34.68	2.00 50.80	2.28 57.79	556881-3		
4	1.81 45.85	2.44 61.98	2.72 68.97	556881-4		
5	2.25 57.03	2.88 73.15	3.16 80.14	556881-5		
6	2.69 68.20	3.32 84.33	3.60 91.32	556881-6		
7	3.13 79.38	3.76 95.50	4.04 102.49	556881-7		
8	3.57 90.56	4.20 106.68	4.48 113.67	556881-8		

PCB Thickness - .250 inch

. 02	1200 111011		
No. of Positions	Receptacle Part Numbers		
4	558574-1		
6	558084-1		

Note: All part numbers are RoHS compliant.

[2.79±.13]



Right-Angle **PCB** Receptacles

Product Facts

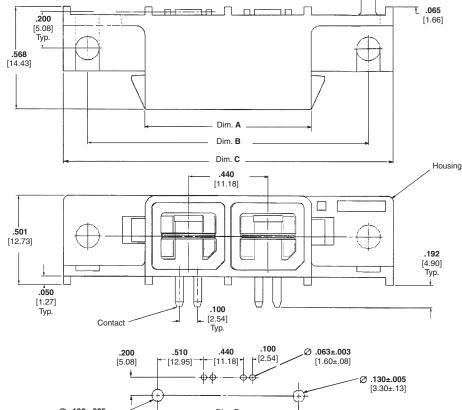
- Withstands vapor phase, infrared and wave soldering processes
- .040 inch minimum standoff to PCB
- Receptacles polarized to plug
- **■** Contact centerline spacing: .440 inch
- Overall height on PCB: .600 inch
- Fits PCB thickness .062 through .125 inch
- Contacts have dual solder posts for efficient heat dissipation, low millivolt drop and mechanical strength
- Positive latching to mating

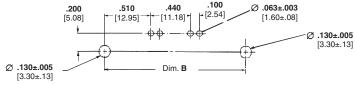
Material and Finish

Housing — Polyphenylene Sulfide, Black, 94V-0

Contacts — Tin Plated Copper Alloy







PCB Thickness - .062-.125 inch

No. of Positions	Dimensions			Receptacle
	Α	В	С	Part Numbers
2	.93 23.50	1.56 39.62	1.84 46.61	556882-2
3	1.37 34.68	2.00 50.80	2.28 57.79	556882-3
4	1.81 45.85	2.44 61.98	2.72 68.97	556882-4
5	2.25 57.03	2.88 73.15	3.16 80.14	556882-5
6	2.69 68.20	3.32 84.33	3.60 91.32	556882-6
7	3.13 79.38	3.76 95.50	4.04 102.49	556882-7
8	3.57 90.56	4.20 106.68	4.48 113.67	556882-8

Note: All part numbers are RoHS compliant.




Plug Housings

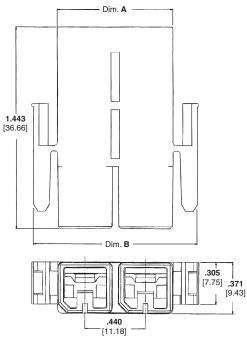
Product Facts

- One-piece housing
- Polarized to mating receptacles
- Positive latching to mating receptacles
- Accepts crimp contacts Part Numbers 556880-2 and 556883-1
- Internal latching of crimp contact

Material

Housing — Polycarbonate, Black, 94V-0





No. of Positions	Dimer	nsions	Plug Part Numbers
	Α	В	
2	.85 21.42	1.20 30.31	556879-2
3	1.29 32.59	1.64 41.48	556879-3
4	1.73 43.77	2.08 52.66	556879-4
5	2.17 54.94	2.52 63.83	556879-5
6	2.61 77.30	2.96 75.01	556879-6
7	3.05 77.30	3.40 86.19	556879-7
8	3.49 88.47	3.84 97.36	556879-8

Note: All part numbers are RoHS compliant.

www.tycoelectronics.com




Crimp Contacts

Product Facts

Contacts are dual beam design

Material and Finish

Contacts—Tin Plated Copper Alloy



Wire barrel accepts one 10 or 12 AWG stranded copper conductor

Part Number 556880-2 Strip
Part Number 556880-1 Loose Piece

Application Tooling Applicator Part Number

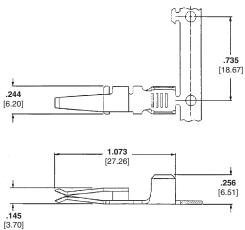
567256-3 (for Lead Makers) 567256-4 (for AMP-O-LECTRIC Model K Machine) 567256-6 (for AMP-O-LECTRIC Model G Machine)

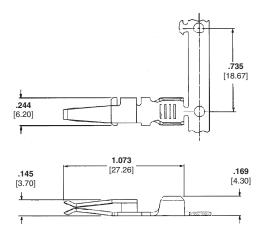
Wire barrel accepts one 14, 16 or 18 AWG stranded copper conductor

Part Number 556883-1 Loose Piece **Part Number** 556883-2 Strip

Application Tooling Part Number

69710-1 Hand Tool 58492-1 Die Set (14 AWG) 58493-1 Die Set (18-16 AWG) 91308-1 Extraction Tool





Note: All part numbers are RoHS compliant.

www.tycoelectronics.com