

11118 Susguehanna Trail South Glen Rock, PA 17327

STEWART CONNECTOR UNSHIELDED 30 SERIES PLUG ASSEMBLY INSTRUCTIONS


Assembly steps 1 - 8:




Remove approximately 1 inch of Cable Jacket



Untwist the pairs and Straighten the Wires



Position Wires into Correct Configuration (586-B Shown)



Trim Wire Ends at 90°, Approx. 9/16" From Jacket



Insert Wires Along Plug Top, Maintaining Correct Alignment



Inspect The Plug; Wires Should Be Visible from Plug Front



Crimp Contacts and Strain Relief



Construction Complete

Page 1 of 1 MN300015-A0